PANEL MOUNTING POST

Provides Easy Installation of Control Panels

The **Panel Mounting Post** is designed to make installing control panels easier. The post features a removable door for easy wiring. It can be mounted directly into ground, over a 4×4 post, or conduit for a quick, clean, easy installation. Accommodates enclosures with a minimum depth of 6" and maximum overall dimensions of $14 \times 12 \times 6$ inches, including SJE Rhombus $^{\circ}$ 112, 115, TD, IFS Simplex, and EZ Series $^{\circ}$ controls panels.

FEATURES

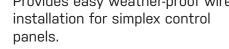
- Includes 4 stainless steel mounting bolts with gaskets and drilling template
- Indents for anchoring to 4 x 4 post
- Rugged polyethylene construction

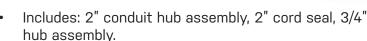
ACCESSORIES

Riser Mounting Kit

- Secures panel mounting post to tank riser.
- Includes: 2" hub assembly, unassembled assemble 2" x 6" PVC pipe, connecting hardware and conduit.







Duplex Installation Kit

- Provides easy weather-proof wire installation for duplex control panels.
- Includes: 2.5" conduit hub assembly, 2.5" cord seal, 3/4" conduit hub assembly.

PART NO. DESCRIPTION


1038027 Panel Post Assembly
1038262 Riser Mounting Kit
1038029 Simplex Installation Kit
Duplex Installation Kit







Riser Mounting Kit



Simplex/Duplex Installation Kit

